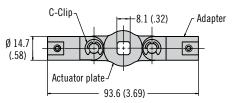
A5 Modular System

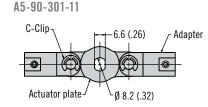
Actuator plates

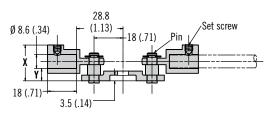


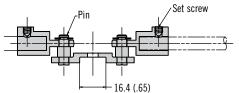
Actuator Plate





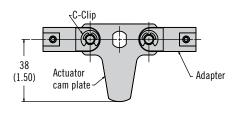




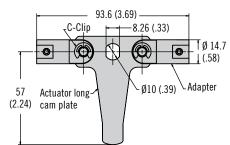


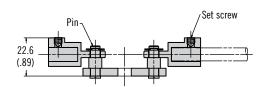
Part Number	Х	Y
A5-90-101-11	22.2 (0.87)	4.7 (0.18)
A5-90-104-11	25.2 (0.99)	7.7 (0.30)

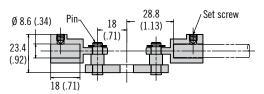
A5-90-401-11 (Short Cam)











Actuator Plate Part Number								
Operating Latch Families	E5-5	E5-6	E5-9	H3-50	H3-60	62 Series M8 threaded shaft	92 Series M10	threaded shaft
	Pages 86 - 95		Pages 112 - 113		Pages 68 - 69	Pages 102 -103		
Actuator Plate Part Number			A5-90-101-11			A5-90-301-11	A5-90-401-11	A5-90-501-11

southco®

Modular actuators to suit multiple latch families using A5 modular rods

Material and Finish

Zinc alloy, steel, zinc plated and stainless steel set screw

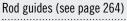
To Select Correct Actuator:

- Choose actuator plate to match latch family (one per latch required)
- 2. Order rods and rod guides from page 264

Part Number

Actuator plate see table

Rods (see page 264)







A5 Modular System

Rods and rod guides

Modular rod and rod guides

Material and Finish

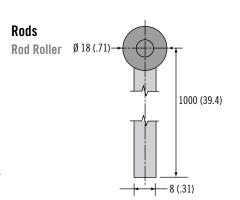
Rods: Aluminum or steel, zinc plated Rod rollers: Glass-filled nylon, black Rod guides: Glass-filled nylon, black with steel, zinc plated hardware

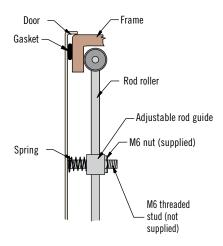
To Select Correct Assembly:

- Choose actuator plate to match latch family or linear actuator and 2 adaptors
- Order rod guides (2 per assembly).
 Fixed rod guide recommended for fixed point rod.
 Adjustable rod guide recommended for rod roller assembly.
- 3. Order rods (2 per assembly)

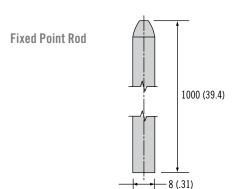
Part Number

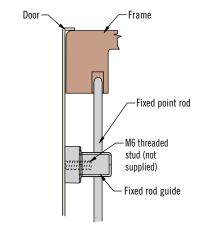
Order rod and rod guide separately see tables





Rod Roller Steel Part Number
A5-56-1000-21

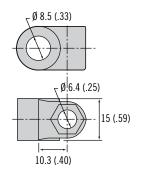




Material	Fixed Point Rod Part Number		
Aluminum	A5-55-1000-10		
Steel	A5-55-1000-11		

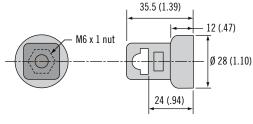
Rod Guides

Adjustable





Fixed



Adjustable Rod Guide Part Number (includes 2 rod guides, 2 springs and 2 M6 nuts)

A5-87-401

Fixed Rod Guide Part Number (one piece supplied)

A5-81-301-71

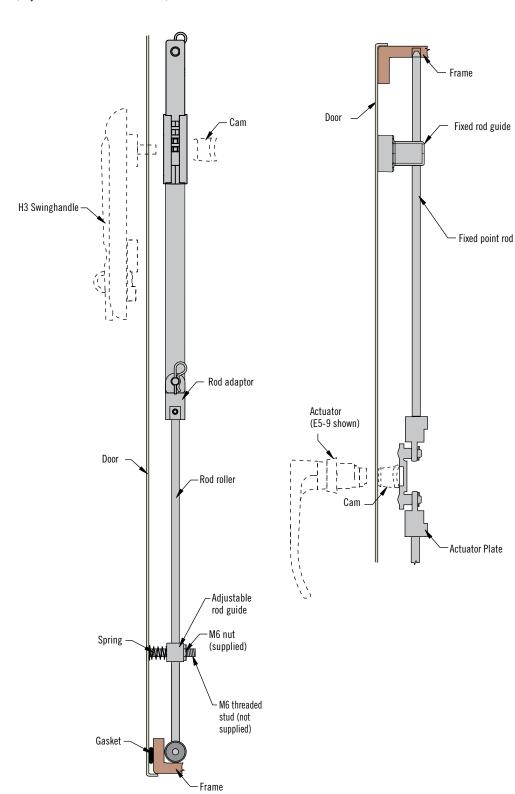
Other options available. For complete details on variety, part numbers, installation and specification, go to www.southco.com/A5



Linear Actuator Assembly

(adjustable with rod roller shown)





Notes

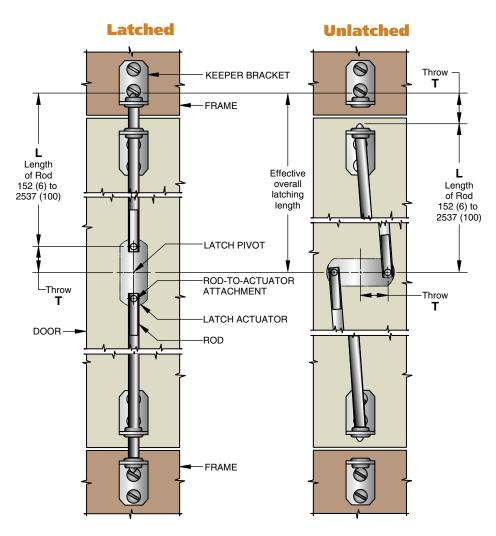
Modular system allows for any configuration of rod and rod guides



Southco® Multi-point Latching Systems

Fixed-rod Latching System

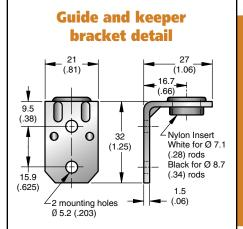
- For 2- and 3-point latching
- Assemblies include rods and guides
- Operates with multiple Southco® latch families



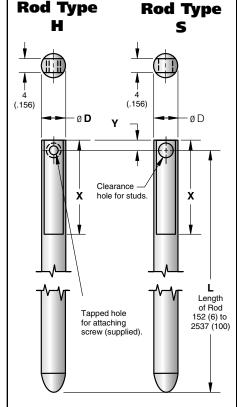
BASIC PART Number	ROD Assembly Type	ØD	HOLE SIZE	х	Y
A5- 21-XXX -10	S	71 (00)	Ø 4.2 (.166) clear.	30	3.2 (.13)
A5- 22-XXX -10	Н	7.1 (.28)	Tapped No. 8-32	(1.19)	
A5- 31-XXX -10	S	0.7 (.04)	Ø 5 (.196) clear.	44.5	4.7 (.19)
A5- 32-XXX -10	Н	8.7 (.34)	Tapped No. 8-32	(1.75)	

STANDARD ROD LENGTHS				
PART NUMBER XXX	L			
120	305 (12.0)			
240	610 (24.0)			
360	914 (36.0)			
480	1219 (48.0)			





Rod detail



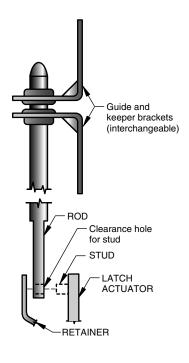
millimeter (inch)
millimeter
(inch)
Dimensions without tolerances are for reference only.

Southco® Multi-point Latching Systems

Fixed-rod Latching System

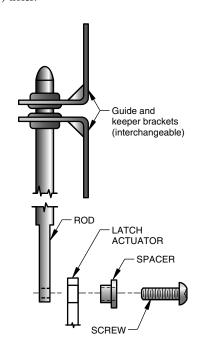
Rod Type S

To attach rod to latch actuators having integral studs and rod retainer.



Rod Type H

To attach rod to latch actuators having \emptyset 6.4 (.250) holes.





RODS: Aluminum, natural.

BRACKETS: 1010 Steel, zinc plate,

chromate plus sealer.

BRACKET INSERTS: Nylon, white or

black.

FOR TYPE **H** ONLY, SPACERS: 12L14 Steel, zinc plate, chromate plus sealer. SCREWS: Low carbon steel, zinc plated with bright chromate dip.

To order rod assemblies, (assembly consists of a guide, keeper and rod):

1. Determine basic part number from table below.

OPERATING LATCH FAMILIES	SIZE/STYLE	BASIC PART Number	ROD Type	T	
No. 01 Flush	Small	A5- 21-XXX -10	S	12.7 (.50)	
Cup Latches	Mid-size	A5- 31-XXX -10	0	19 (.75)	
No. 24 Flush Cup Latches	2 and 3 point assemblies (non-locking)		Н	17.5 (.69)	
No. 62	Heavy Duty	A5- 32-XXX -10		31.8 (1.25)	
Lift and Turn Latches	Large			22.2 (.88)	
	Large (Flush)			31.8 (1.25)	
No. 68 Bail	Mid-size T-handle			17.5 (.69)	
and T-handle Latches	Small T-handle	A5- 22-XXX -10		13.5 (.53)	
	Large T-handle. Bail Handle (Series 80)	A5- 32-XXX -10		22.2 (.88)	
No. 92 L-handle and T-handle Latches	ALL	A5- 21-XXX -10	S	19 (.75)	

- 2. Effective overall latching lengths = L length + T. L length rod 152 (6) to 2537 (99.9) MAX. must clear frame in unlatched position.
- 3. Select XXX part number based on length required. See Standard Rod Lengths Table for stocked lengths. Custom lengths are available contact Southco for details.
- 4. Order 1 latch with actuator option (as appropriate), 2 Rod Assemblies for a complete system. See appropriate page for latch part number.



(To assist in your product selection; samples are available for your evaluation.)

Flammability Rating: UL94 - V2

millimeter (inch)
millimeter
(inch)

Dimensions without tolerances are for reference only.